

Introduction

GP Pensions administration is now managed through PCSE Online.

If you are looking to opt out of making contributions to your NHS pension, you can visit PCSE Online, log in using your own personal credentials and complete the new opt out form.



When you opt out of pension contributions through PCSE Online, the change takes effect from the next calendar month. The system will also log all of the changes you make to your pension scheme.

Keep in mind that opt out contributions will only backdate within the current financial year through PCSE online.

If you need to make a arrangements for a crossover of the financial year, then requests to PCSE will have to be made outside of this process.

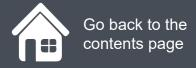
To use this guide, your user administrator needs to ensure you have been set up in PCSE Online with at least one of the following roles:

- GPP GP Principal
- GPP GP Salaried
- GPP GP Practice Management

Contents

If there is a specific section in this guide that you would like to see, please **click** one of the icons below to be taken straight to that section.





How do I opt out of making pension contributions?

When you have made the decision to opt out of your NHS pension scheme, you will need to:

Log in.

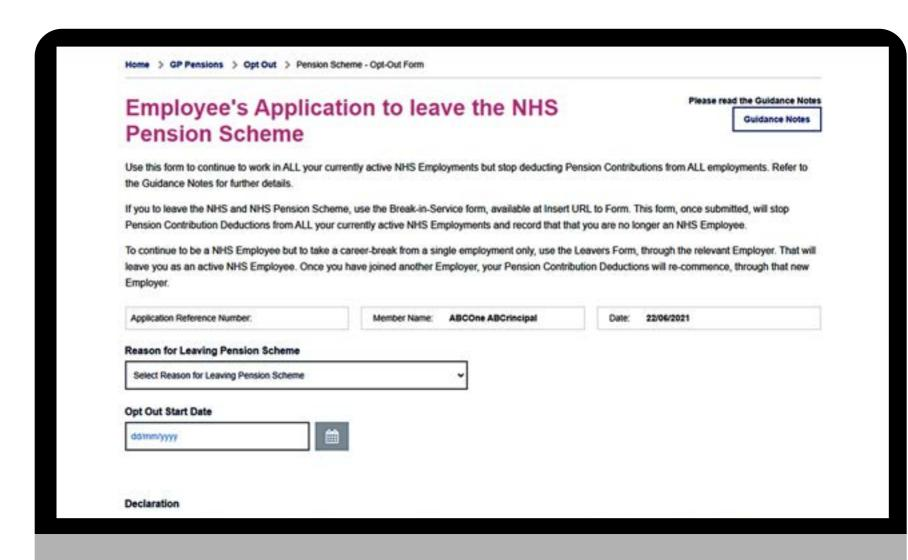
Click on GP Pensions and Payments


Click Pensions

Click Opt-Out

Click Employees Application

Click on the **magnifying glass** icons to see more

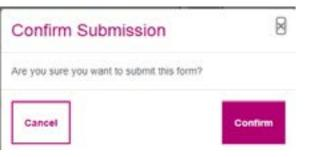


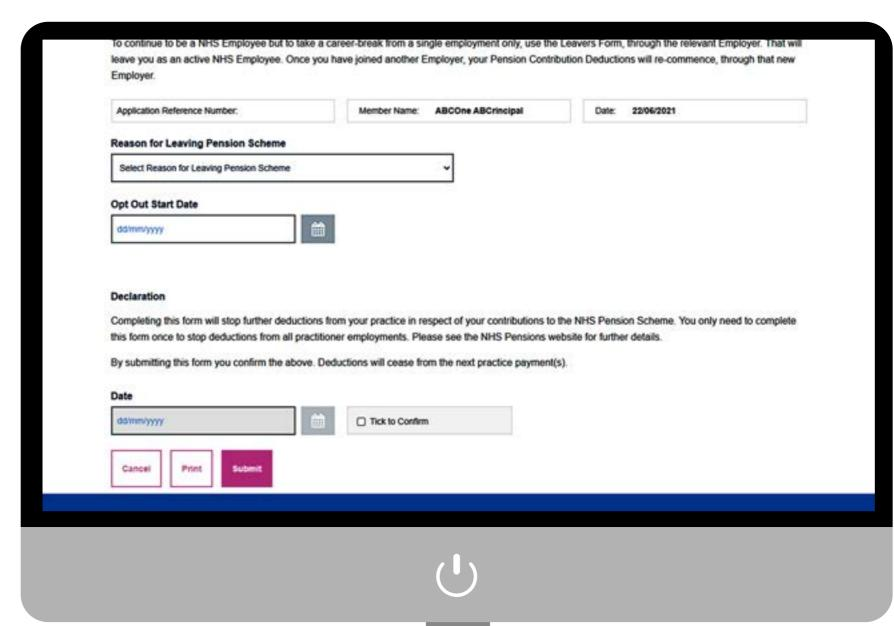


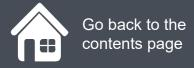
How do I opt out of making pension contributions?

Click on the magnifying icons to see more information.

Once you have clicked **Submit** you will also need to confirm your choice by clicking the button on the next pop up box.







Where can I see historic applications?

If you want to view historic applications to opt out of the NHS pension scheme, you will need to:

Log in.

Click on GP Pensions and Payments

Click Pensions

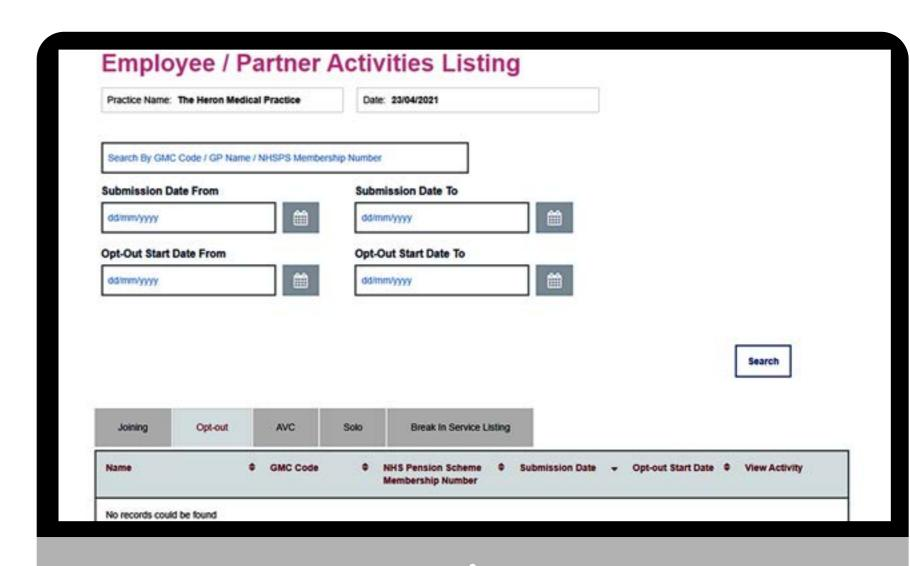
Click Opt-Out

Click Applications Listing

You will now be on the Applications listing screen where you can search your historic records for:

- Joining
- Opting Out
- Additional Voluntary Contributions
- SOLO work
- Breaks in Service

Click on the magnifying glass icons to see more



Go back to the contents page

Step-by-step clicks

This is a summary of the steps you need to take to opt of making any further pension contributions. If you would like to see these processes in more detail, choose **How do I opt out of making pension contributions?** from the contents page.

How do I opt out of making pension contributions?

- 1. Log in
- 2. GP Payments
- 3. Pensions
- 4. Opt Out
- 5. Employees Application.
- 6. Enter the date you wish to be opted out on
- 7. Tick the declaration box
- 8. Click submit
- 9. Confirm your submission



Primary Care Support England

Your feedback helps us to make things better.

How satisfied are you with this interactive guide for opting out of pension schemes?

Very Satisfied

Satisfied

Dissatisfied

Very Dissatisfied

Contact Us

For further support and information, please visit our website:



To visit PCSE Online:

PCSE Online

For queries relating to a particular service, please use our:



Or alternatively, you can call our:

